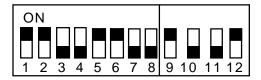


## Instructions For The FAAC Dual Button Transmitters

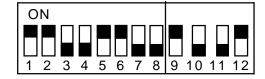
Transmitter (Two Button)



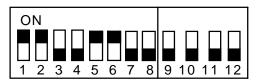
Be sure to match dip switches 1-8 on the two radios and transmitter that you are using.

They can be set differently than shown here, but all three must match.

Dip switches 9-12 Must be set as shown here in these instructions.



Radio Receiver #1
Left (Lower) Button On Transmitter
Controls This Radio



Radio Receiver #2
Right (Upper) Button On Transmitter
Controls This Radio

Dual Radio Instructions	
DRAWN BY:FAAC Technical Dept.	DATE: 07-28-03
SCALE: NS	DRAWING: Dual Radio
COMPANY: FAAC International Inc.	